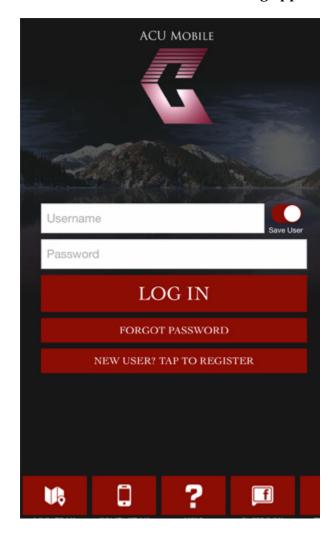


Mobile

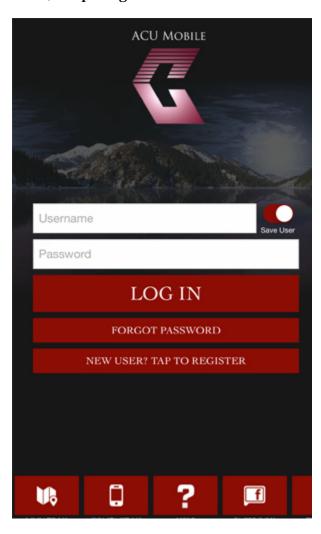
1) Access the online banking app.



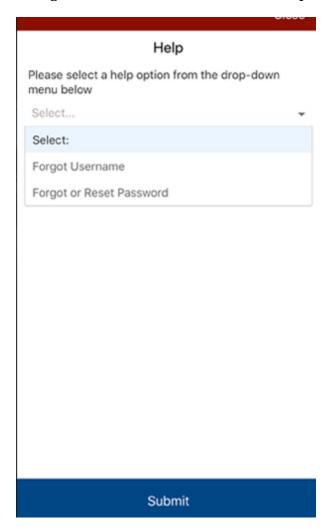
1a) Sign in with Pin, tap "Forgot Pin? Tap To Login".



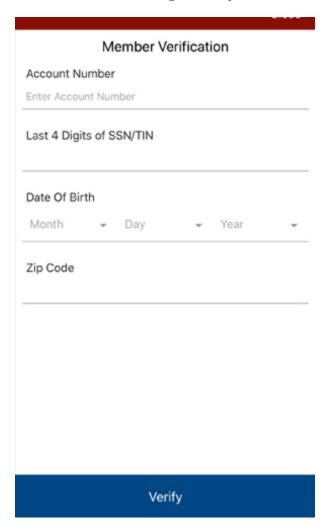
2) Tap Forgot Username or Password



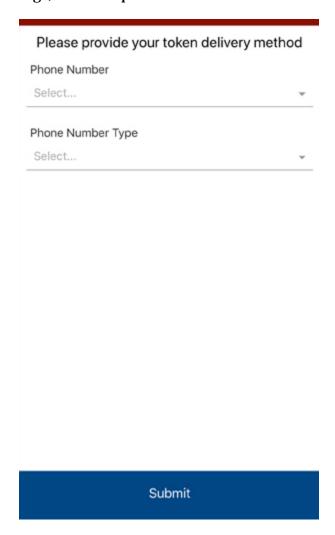
3) Select Forgot or Reset Password from the drop down menu.



4) Next, enter all account information. (Don't know your account number, contact ACU and we can help.) Note: Please be sure to use the birthday and last 4 of the social for the **primary** member.



5) Enter your desired cell phone number and phone number type (Text Message or Voice Message) from dropdown menus to receive authentication code.



6) Enter the authentication code and tap verify.

An authentication code has been sent to the following phone number ##-##- Please enter this authentication code below.

Back Verify

7) Lastly, enter and confirm new password in lines below. (Review the password requirements) Then tap submit.





8) You should see the screen below and your password is updated.

